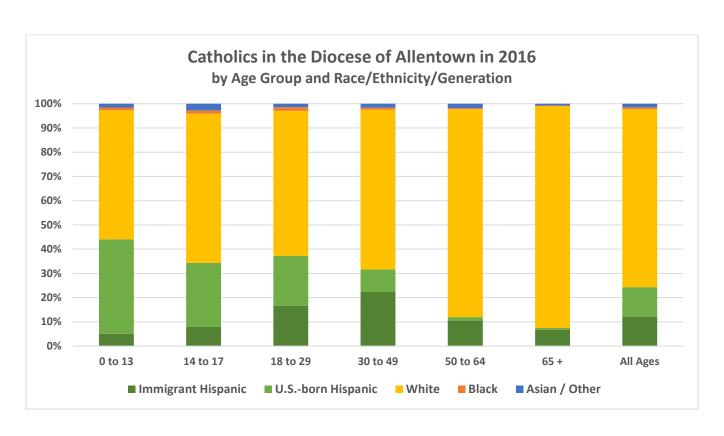


Key Demographic, Social, and Religious Statistics for the Diocese of Allentown



Racial/Ethnic Groups in the	Total Population	Total Population	%	Estimated	%
Diocese of Allentown	in 2000	in 2016	Change	Catholics in 2016	Catholic
White	1,013,744	963,290	-5%	272,000	28%
Hispanic	88,635	215,349	143%	90,000	42%
Black	35,775	70,362	97%	2,800	4%
Asian/Other	23,778	36,827	55%	5,500	15%
Total	1,161,932	1,285,828	11%	370,000	29%

Number of parishes with an organized Hispanic Ministry: 10

Total regular Mass attendance in Spanish: 5,242 at 20 weekly Masses in Spanish in the Diocese

0 at 0 monthly Masses in Spanish in the Diocese

Number of Hispanics/Latinos enrolled in Catholic schools:

Kinder to 8th: 1,556 out of 8,301 enrolled High School: 428 out of 3,444 enrolled

Number of Hispanic/Latino **priests** in the Diocese... Active: **1** Retired/Inactive: 0 Foreign-born: 1

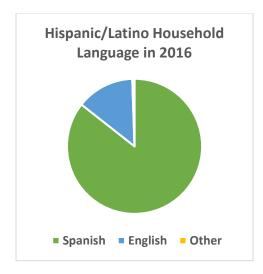
Number of Hispanic/Latino/a religious living and/or serving in the Diocese: 4

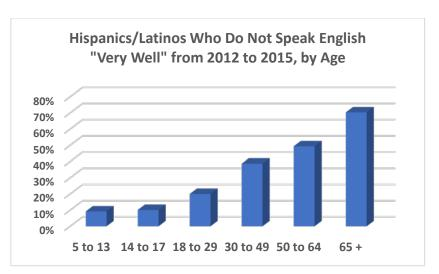
Number of Hispanic/Latino deacons living and/or serving in the Diocese: 19

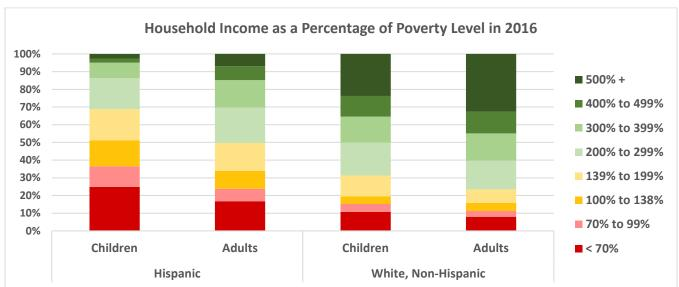
Number of Hispanic/Latino/a lay ecclesial ministers serving 20+ hours per week in the Diocese: 4



Public Data from the U.S. Census Bureau's American Community Survey for the Geographic Territory Covered by the Diocese of Allentown

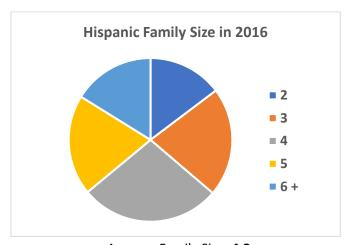




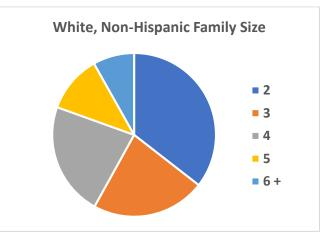


Median Hispanic Household Income: \$44,000

Median White Household Income: \$75,500

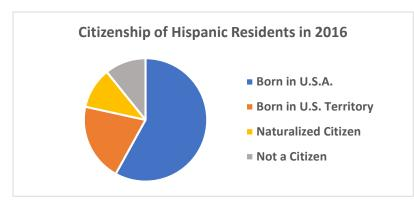


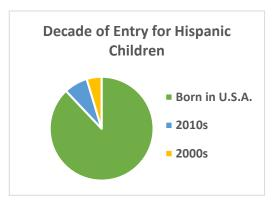
Average Family Size: 4.2

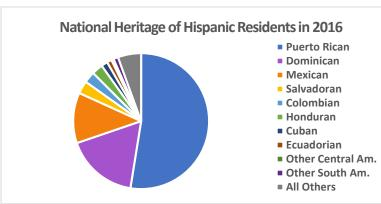


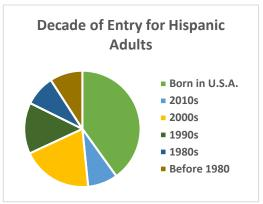
Average Family Size: 3.4

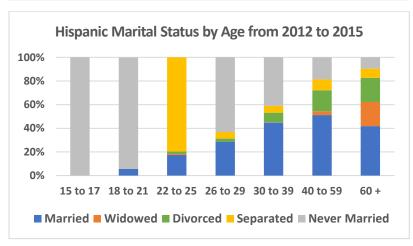


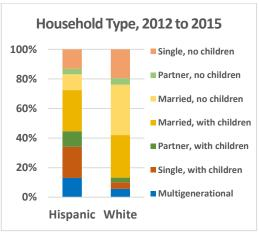


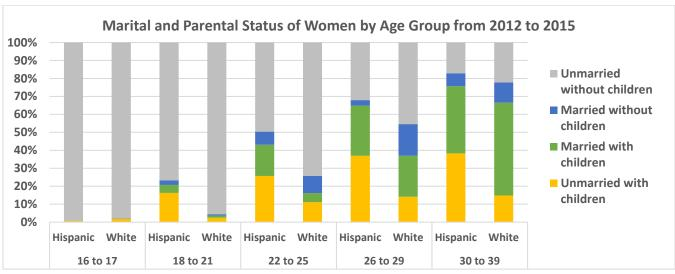




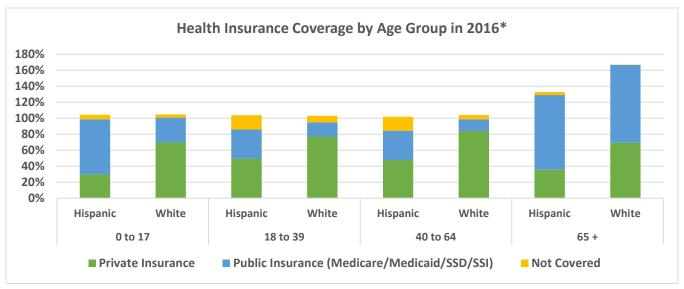












^{*} Numbers may exceed 100% because some individuals may have a combination of public and private insurance.

